

Changzhou ChiNa Welding Equipment Co., Ltd

TEL:0086-0519-89691819 FAX:0086-0519-86929398 Email:admin@cz-chinaweld.com

COMPANY PROFILE

Changzhou City ChiNa Welding Equipment Co., Ltd. is a modern enterprise integrating development, production and sales. The company was established in 2011. With strong technical force, strong production and perfect testing equipment. Professional production of domestic, Euro and American CO2 welding torch and accessories, TIG welding machine, TIG welding torch, plasma cutting torch, CO2 welding wire, and various welding equipment accessories, and is a member of China Welding Association. Our company is well-known in the domestic and foreign markets for its perfect quality assurance system and excellent after-sales service. Our company insist on scientific and reasonable production planning, strict implementation of quality authorization management, Make full use of scientific and technological talents, Adopt the advanced equipment of numerical control processing and production, Keep up with advanced technology and improve continuously. The staff of the whole plant are united, fully implement the post responsibility system, and carry out post process awareness training, formulate the quality policy of "pursuit of excellence, safety and environmental protection, customers first", The customer satisfaction rate reaches 100%!

We Build international brand in the quality and innovation combined with market demand as the guide, rely on advanced technology, with high quality after sale service."Quality casting brand, Scientific and technological innovation promotes development, service to win the market, integrity to repay the society" is our business philosophy and purpose.



TABLE OF CONTENTS

TIG GUNS

TIG 9		1-2
TIG 17		3-4
TIG 18		5-6
TIG 20		7-8
TIG 26		9-10
WEARING PA	RTS	11-16
Normal Torch	Terminations	17-23
Control Wire Plugs	s&Earth Clamp	24
Tungsten Elec	trodes	25-26



11-1

No.	Part No.	Description
1	SR9F	Flexible torch boby
2	SR9	Torch body
3	SR9P	Pencil torch boby
4	SR9FV	Flexible torch body w/valve
5	SR9V	Torch body w/valve
6	TIGCN	Handle
	TIGCN	Handle
7-1	BS-1	Snap on swith holder
7-2	BS-1S	Snap on swith holder
7-3	H-100	Handle, smooth
7-4	SW-1	Swith w/round button
8	H-100	Handle, ribbed

11-1a 11-1b

No.	Part No.	Description
9	105Z57	Power cable adapter
10	57Y01R	1pc.rubber power cable 12.5'
	57Y03R	1pc.rubber power cable 25'
10-1	T-15PFA	Cable Fitting 3/8-24 Thd
11	57Y01-2	Optional 2 pc. power cable 12.5'
	57Y03-2	Optional 2 pc. power cable 25'
11-1	45V09R	Gas hose 12.5' Braided
	45V10R	Gas hose 25' Braided
	45V09	Gas hose 12.5' Vinyl
	45V10	Gas hose 25' Vinyl
11-1a	D221.R	Cable Fitting
11-1b	T-1255	Lock Nut 5/8-18RH

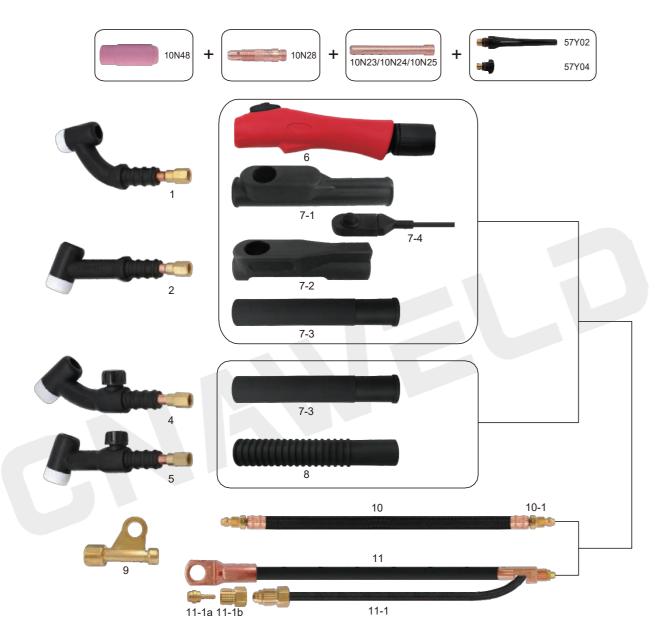
10-1





No.	Part No.	Description
1	SR9F	Flexible torch boby
2	SR9	Torch body
3	SR9P	Pencil torch boby
4	SR9FV	Flexible torch body w/valve
5	SR9V	Torch body w/valve
6	TIGCN	Handle
	TIGCN	Handle
7-1	BS-1	Snap on swith holder
7-2	BS-1S	Snap on swith holder
7-3	H-100	Handle, smooth
7-4	SW-1	Swith w/round button
8	H-100R	Handle, ribbed

No.	Part No.	Description
9	Power Cable	1PC
9-1	AR-05-008	Power adaptor D25 New(10-25m ²)
	AR-05-008	Power adaptor D25(35-54m²)
10	Power Cable	2PC
10-1	AR-05-001	Power adaptor (10-25m²)
	AR-05-003	Power adaptor (35-50m²)
11	Hose fitting	
11-1a	SR9-EU-1-04	Cable fitting
11-1b	SR9-EU-1-05	Lock nut1/4G-19
11-2a	SR18-EU-02	Cable fitting
11-2b	SR18-EU-01	Lock nut3/8G-19



No.	Part No.	Description
1	SR17F	Flexible torch boby
2	SR17	Torch body
4	SR17FV	Flexible torch body w/valve
5	SR17V	Torch body w/valve
6	TIGCN	Handle
	TIGCN	Handle
7-1	BS-1	Snap on swith holder
7-2	BS-1S	Snap on swith holder
7-3	H-100	Handle, smooth
7-4	SW-1	Swith w/round button
8	H-100R	Handle, ribbed
9	105Z57	Power cable adapter

No.	Part No.	Description
10	57Y01R	1pc.rubber power cable 12.5'
	57Y03R	1pc.rubber power cable 25'
10-1	T-15PFA	Cable Fitting 3/8-24 Thd
11	57Y01-2	Optional 2 pc. power cable 12.5'
	57Y03-2	Optional 2 pc. power cable 25'
11-1	45V09R	Gas hose 12.5' Braided
	45V10R	Gas hose 25' Braided
	45V09	Gas hose 12.5' Vinyl
	45V10	Gas hose 25' Vinyl
11-1a	D221.R	Cable Fitting
11-1b	T-1255	Argon Nut 5/8-18RH

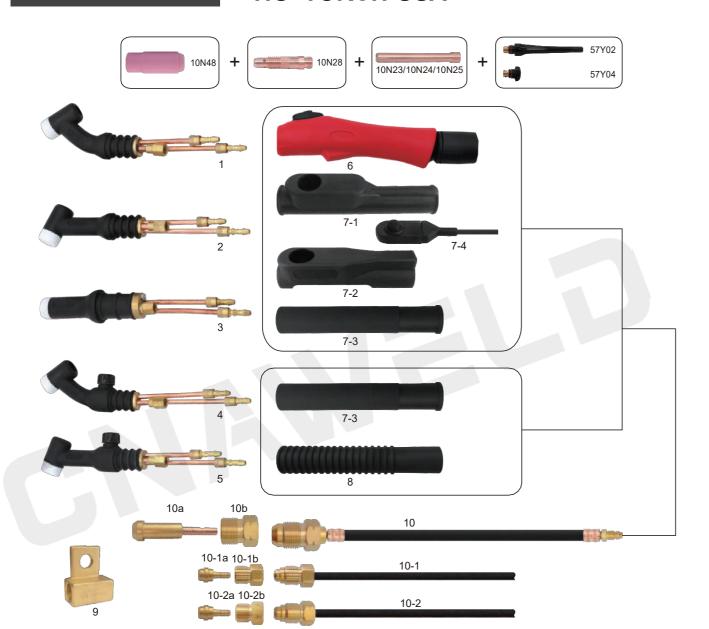
The use of the original manufacturers' part numbers, and/or any manufacturer's registered or unregistered trade names and trademarks are for REFERENCE ONLY. The above-mentioned parts are made by and for CNAWELD,not genuine ones. CNAWELD is no way affiliated with any original manufacturer.





No.	Part No.	Description
1	SR17F	Flexible torch boby
2	SR17	Torch body
4	SR17FV	Flexible torch body w/valve
5	SR17V	Torch body w/valve
6	TIGCN	Handle
	TIGCN	Handle
7-1	BS-1	Snap on swith holder
7-2	BS-1S	Snap on swith holder
7-3	H-100	Handle, smooth
7-4	SW-1	Swith w/round button
8	H-100R	Handle, ribbed
9	Power Cable	1PC

No.	Part No.	Description
9	AR-05-008	Power adaptor D25 New(10-25m ²)
	AR-05-009	Power adaptor D25 New(35-50m²)
9-1	Power Cable	2PC
10	AR-05-001	Power adaptor (10-25m²)
	AR-05-003	Power adaptor (35-50m²)
11	Hose fitting	
11-1a	SR9-EU-1-04	Cable fitting
11-1b	SR9-EU-1-05	Lock nut1/4G-19 Thd
11-2a	SR18-EU-02	Cable fitting
11-2b	SR18-EU-01	Lock nut3/8G-19

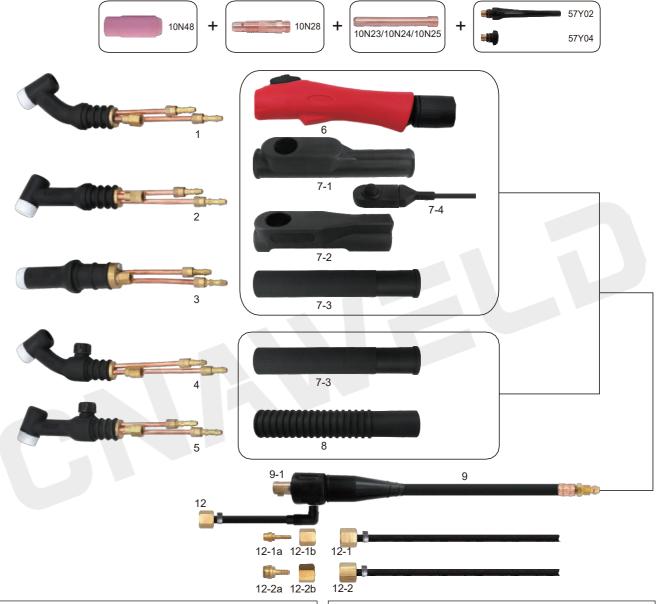


No.	Part No.	Description
1	SR18F	Flexible torch boby
2	SR18	Torch body
3	SR18P	Pencil torch body
4	SR18FV	Flexible torch body w/valve
5	SR18V	Torch body w/valve
6	TIGCN	Handle
	TIGCN	Handle
7-1	BL-1	Snap on swith holder
7-2	BL-1S	Snap on swith holder
7-3	H-200	Handle, smooth
7-4	SW-1	Swith w/round button
8	H-200R	Handle, ribbed
9	45V11	Power cable adapter
10	40V64R	Power cable 12.5',Rubber
	41V29R	Power cable 25',Rubber

No.	Part No.	Description
10a	11N38R-A	Power Cable Fitting
10b	T-2082	Power Nut, 7/8-14LH
10-1	40V75R	Gas hose 12.5', Braided
	41V30R	Gas hose 25', Braided
	40V75	Gas hose 12.5', Vinyl
	41V30	Gas hose 25', Vinyl
10-1a	53N10A-A	Nipple
10-1b	T-1255	Argon Nut 5/8-18 RH
10-2	40V74R	Water hose 12.5', Braided
	41V32R	Water hose 25', Braided
	40V74	Water hose 12.5', Vinyl
	41V32	Water hose 25', Vinyl
10-2a	53N10A-A	Nipple
10-2b	T-1254	Water hose Nut 5/8-18 LH

The use of the original manufacturers' part numbers, and/or any manufacturer's registered or unregistered trade names and trademarks are for REFERENCE ONLY. The above-mentioned parts are made by and for CNAWELD,not genuine ones. CNAWELD is no way affiliated with any original manufacturer.





m²)

No.	Part No.	Description
12	Hose fitting	
12-1a	SR9-EU-1-04	Cable fitting
12-1b	SR9-EU-1-05	Lock nut 1/4G-19 Thd
12-2a	SR18-EU-02	Cable fitting
12-2b	SR18-EU-01	Lock nut 3/8G-19



No.	Part No.	Description
1	SR20F	Flexible torch boby
2	SR20	Torch body
3	SR20P	Pencil torch body
4	SR20FV	Flexible torch body w/valve
5	SR20V	Torch body w/valve
6	TIGCN	Handle
	TIGCN	Handle
7-1	BL-1	Snap on swith holder
7-2	BL-1S	Snap on swith holder
7-3	H-100	Handle, smooth
7-4	SW-1	Swith w/round button
8	H-100R	Handle, ribbed
9	45V11	Power cable adapter
10	45V03R	Power cable 12.5',Rubber
	45V04R	Power cable 25',Rubber

No.	Part No.	Description
10a	CN-28	Power Cable Fitting
10b	T-2082	Power Nut, 7/8-14LH
10-1	45V09R	Gas hose 12.5', Braided
	41V30R	Gas hose 25', Braided
	40V75	Gas hose 12.5', Vinyl
	41V30	Gas hose 25', Vinyl
10-1a	D221.R	Nipple
10-1b	T-1255	Argon Nut 5/8-18 RH
10	45V07R	Water hose 12.5', Braided
	45V08R	Water hose 25', Braided
	45V07	Water hose 12.5', Vinyl
	45V08	Water hose 25', Vinyl
10-2a	D221.R	Nipple
10-2b	T-1254	Water hose Nut 5/8-18 LH

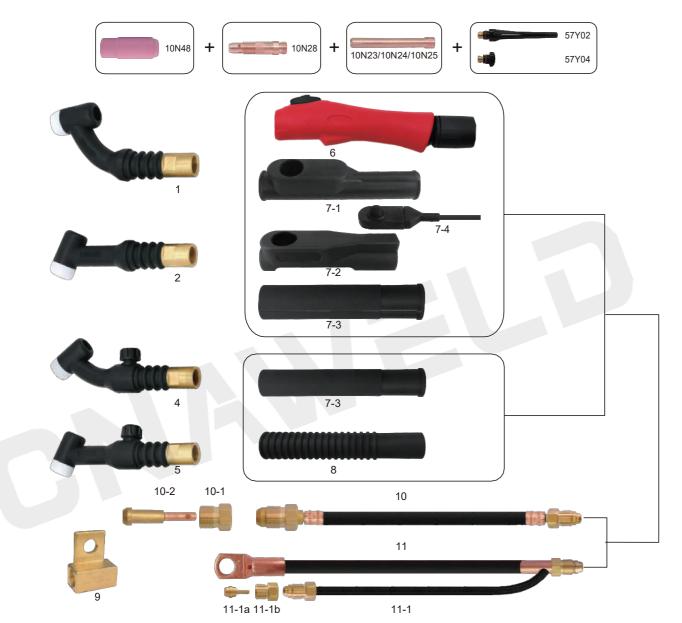
The use of the original manufacturers' part numbers, and/or any manufacturer's registered or unregistered trade names and trademarks are for REFERENCE ONLY. The above-mentioned parts are made by and for CNAWELD,not genuine ones. CNAWELD is no way affiliated with any original manufacturer.





No.	Part No.	Description
1	SR20F	Flexible torch boby
2	SR20	Torch body
3	SR20P	Pencil torch body
4	SR20FV	Flexible torch body w/valve
5	SR20V	Torch body w/valve
6	TIGCN	Handle
	TIGCN	Handle
7-1	BL-1	Snap on swith holder
7-2	BL-1S	Snap on swith holder
7-3	H-200	Handle, smooth
7-4	SW-1	Swith w/round button
8	H-200R	Handle, ribbed
9	Power Cable	1PC
9-1	AR-05-008	Power adaptor D25 New(10-25m²)
	AR-05-009	Power adaptor D25 (35-50m²)

No.	Part No.	Description
12	Hose fitting	
12-1a	SR9-EU-1-04	Cable fitting
12-1b	SR9-EU-1-05	Lock nut 1/4G-19 Thd
12-2a	SR18-EU-02	Cable fitting
12-2b	SR18-EU-01	Lock nut 3/8G-19
	·	

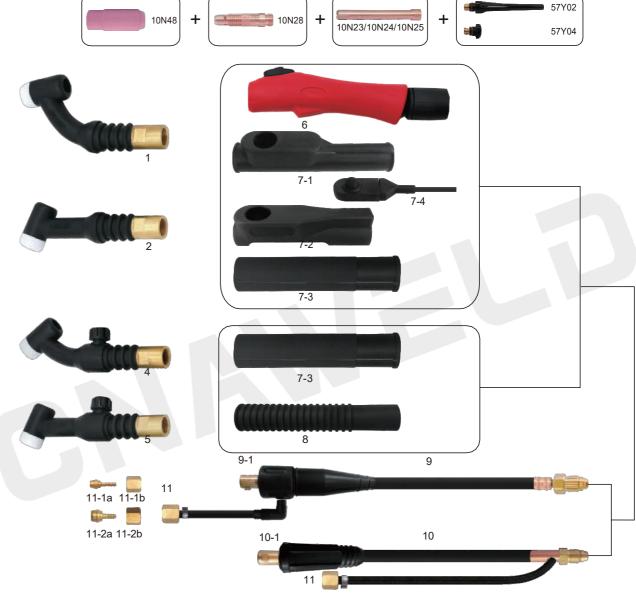


No.	Part No.	Description
1	SR26F	Flexible torch boby
2	SR26	Torch body
4	SR26FV	Flexible torch body w/valve
5	SR26V	Torch body w/valve
6	TIGCN	Handle
	TIGCN	Handle
7-1	BS-1	Snap on swith holder
7-2	BS-1S	Snap on swith holder
7-3	H-200	Handle, smooth
7-4	SW-1	Swith w/round button
8	H-200R	Handle, ribbed
9	45V62	Power cable adapter

No.	Part No.	Description
10	46V28R	1pc.rubber power cable 12.5'
	46V30R	1pc.rubber power cable 25'
10-1	T-2341	Power Nut, 7/8-14
10-2	48N24L	Power Cable Fitting
11	46V28-2	2 pc. rubber power cable 12.5'
	46V30-2	2 pc. rubber power cable 25'
11-1	40V75R	Gas hose 12.5' Braided
	41V30R	Gas hose 25' Braided
	40V75	Gas hose 12.5' Vinyl
	41V30	Gas hose 25' Vinyl
11-1a	D221.R	Cable Fitting
11-1b	T-1255	Argon Nut 5/8-18RH

The use of the original manufacturers' part numbers, and/or any manufacturer's registered or unregistered trade names and trademarks are for REFERENCE ONLY. The above-mentioned parts are made by and for CNAWELD,not genuine ones. CNAWELD is no way affiliated with any original manufacturer.





No.	Part No.	Description
1	SR26F	Flexible torch boby
2	SR26	Torch body
4	SR26FV	Flexible torch body w/valve
5	SR26V	Torch body w/valve
6	TIGCN	Handle
	TIGCN	Handle
7-1	BS-1	Snap on swith holder
7-2	BS-1S	Snap on swith holder
7-3	H-200	Handle, smooth
7-4	SW-1	Swith w/round button
8	H-200R	Handle, ribbed
9	Power Cab le	1PC


No.	Part No.	Description
9-1	AR-05-008	Power adaptor D25 New(10-25m²)
	AR-05-009	Power adaptor D25 New(35-50m²)
10	Power Cable	2PC
10-1	AR-05-003	Power adaptor (35-50m²)
	AR-05-004	Power adaptor (50-70m²)
11	Hose fitting	
11-1a	SR9-EU-1-04	Cable fitting
11-1b	SR9-EU-1-05	Lock nut1/4G-19 Thd
11-2a	SR18-EU-02	Cable fitting
11-2b	SR18-EU-01	Lock nut3/8G-19

CNAWELD **Alumina Cups**

Part No.	Description	Sketch	Part No.	Description	Sketch
CN13N08 CN13N09 CN13N10 CN13N11 CN13N12 CN13N13	Alumina nozzle, 1/4″ I.D., size 4 Alumina nozzle, 5/16″ I.D., size 5 Alumina nozzle, 3/8″ I.D., size 6 Alumina nozzle, 7/16″ I.D., size 7 Alumina nozzle, 1/2″ I.D., size 8 Alumina nozzle, 5/8″ I.D., size 10	I.D. 1-5/32"—1 PER S.D. B.D. B.D. B.D. B.D. B.D. B.D. B.D.	CN57N75L CN57N74L CN53N88L CN53N87L	Aluminanozzle, 3/8" I.D., size 6 Aluminanozzle, 1/2" I.D., size 8 Aluminanozzle, 5/8" I.D., size 10 Aluminanozzle, 3/4" I.D., size 12	1
CN53N58 CN53N59 CN53N60 CN53N61	Alumina nozzle, 1/4″ I.D., size 4 Alumina nozzle, 5/16″ I.D., size 5 Alumina nozzle, 3/8″ I.D., size 6 Alumina nozzle, 7/16″ I.D., size 7	1. D. T T T T T T T T T T T T T T T T T T	CN57N75XL CN57N74XL CN53N88XL CN53N87XL	Alumina nozzle, 1/2" I.D., size 8 Alumina nozzle, 5/8" I.D., size 10	3- 1/ 4"
CN10N50 CN10N49 CN10N48 CN10N47 CN10N46 CN10N45 CN10N44	Alumina nozzle, 1/4" I.D., size 4 Alumina nozzle, 5/16" I.D., size 5 Alumina nozzle, 3/8" I.D., size 6 Alumina nozzle, 7/16" I.D., size 7 Alumina nozzle, 1/2" I.D., size 8 Alumina nozzle, 5/8" I.D., size 10 Alumina nozzle, 3/4" I.D., size 12	L.D	CN57N75XXL CN53N88XXL	Aluminanozzle, 1/2"I.D., size 8 Aluminanozzle, 3/8"I.D., size 6 I. D. Aluminanozzle, 5/8"I.D., size 10 Aluminanozzle, 3/4"I.D., size 12	4- 3/ 4" Torches: 9 17 1820 25 26 27
CN54N18 CN54N17 CN54N16 CN54N15 CN54N14 CN54N19	Alumina nozzle, 1/4″ I.D., size 4 Alumina nozzle, 5/16″ I.D., size 5 Alumina nozzle, 3/8″ I.D., size 6 Alumina nozzle, 7/16″ I.D., size 7 Alumina nozzle, 1/2″ I.D., size 8 Alumina nozzle, 11/16″ I.D. short	1. D. Torches: 17 18 26	CNA53N23 CNA53N24 CNA53N25 CNA53N27	Alumina nozzle, .165" I.D., size 3 Alumina nozzle, 1/4" I.D., size 4 Alumina nozzle, 5/16" I.D., size 5 Alumina nozzle, 3/8" I.D., size 6	I. D
CN57N75 CN57N74 CN53N88 CN53N87	Alumina nozzle, 3/8″ I.D., size 6 Alumina nozzle, 1/2″ I.D., size 8 Alumina nozzle, 5/8″ I.D., size 10 Alumina nozzle, 3/4″ I.D., size 12	I.D. Torches: 17 18 26	CNA796F70 CNA796F71 CNA796F72 CNA796F73	Alumina nozzle, 1/4" I.D., size 4 Alumina nozzle, 5/16" I.D., size 5	I. D
CN10N49L CN10N48L CN10N47L	Alumina nozzle, 5/16" I.D., size 5 I. D. Alumina nozzle, 3/8" I.D., size 6 Aluminanozzle, 7/16" I.D., size 7	3- 1/ 32 ² Torches: 17 18 26	CNA796F74 CNA796F75 CNA796F76 CNA796F77	Alumina nozzle, .165" I.D., size 4 Alumina nozzle, 1/4" I.D., size 4 Alumina nozzle, 5/16" I.D., size 5 Alumina nozzle, 3/8" I.D., size 6	I. D.
CN54N17L CN54N16L CN54N15L CN54N14L	Alumina nozzle, 5/16" I.D., size 5 Alumina nozzle, 3/8" I.D., size 6 Alumina nozzle, 7/16" I.D., size 7 Alumina nozzle, 1/2" I.D., size 8	2- 63/ 64" Torches: 17 18 26	CNA796F79	I. D Alumina nozzle, 1/4″ l.D., size 4	3- 9/ 16"— Torches: 9 20 25

Collets, Collet Bodies





Part No.	Description	Sketch
CN10N23S CN10N24S CN10N25S	Collet , 1/16" 1.6mm Collet , 3/32" 2.4mm Collet , 1/18" 3.2mm	1-1/8" ————————————————————————————————————
CN85Z14 CN85Z15 CN85Z16 CN85Z17 CN85Z17 CN85Z18 CN85Z19	Collet , 1/16" 1.6mm Collet , 3/32" 2.4mm Collet , 1/8" 3.2mm Collet , 5/32" 4.0mm Collet , 3/16" 4.8mm Collet , 1/4" 6.35mm	2-3/8" ————————————————————————————————————
CN13N25 CN13N26 CN13N27 CN13N28 CN13N29	Colletbody, 020" 0.5mm Colletbody, 040" 1.0mm Colletbody, 1/16" 1.6mm Colletbody, 3/32" 2.4mm Colletbody, 1/8" 3.2mm	PHLFZ-9/S Torches: 9 20 25
CN53N17 CN53N18 CN53N19 CN24CB332	Colletbody, . 020" 0.5mm Collet body, . 040" 1.0mm Colletbody, 1/16" 1.6mm Colletbody, 3/32" 2.4mm	Torches: 24 24W
CN17CB20 CN17CB332	Colletbody, 1/8" 3.2mm Colletbody, 3/32" 2.4mm	PER
CN10N29 CN10N30 CN10N31 CN10N32 CN10N28 CN406488	Collet body, . 020" 0.5mm Collet body, . 040" 1.0mm Collet body, . 1/16" 1.6mm Collet body, 3/32" 2.4mm Collet body, 3/32" 2.4mm Colletbody, 1/8" 3.2mm Colletbody, 5/32" 4.0mm	Torches: 17 18 26
CN11WP65	Collet body all sizes	Pulsur 1" — 1" — 1" — Torches: 12

Torches: 9 17 1820

— 1.915" — Torches: 9 20 25

P14

Gas Lens, Extra Large Gas Lens, Power Cable Adapters & Back Caps

Part No.	Description	Sketch
CN11GL16 CN11GL332 CN11GL18 CN11GL53 CN11GL36	Gas lens, 1/16" 1.6mm Gas lens, 3/32" 2.4mm Gaslens, 1/8" 3.2mm Gas lens, 5/32" 4.0mm Gas lens, 3/16" 4.8mm	PLB1-61/6 Torches: 12
CN45V41 CN45V42 CN45V43 CN45V44 CN45V45	Gaslens body,. 020" 0.5mm Gaslens body,. 040" 1.0mm Gaslens body, 1/16" 1.6mm Gaslens body, 3/32" 2.4mm Gaslens body, 1/8" 3.2mm	DH87-91.69
CN45V29 CN45V24 CN45V25 CN45V26 CN45V27 CN45V28	Gaslensbody,.020" 0.5mm Gaslensbody,.040" 1.0mm Gaslensbody,1/16" 1.6mm Gaslensbody,3/32" 2.4mm Gaslensbody,1/8" 3.2mm Gaslensbody,5/32" 4.0mm	Torches: 17 18 26
CN45V116S CN45V64S CN995795S	Extra large stubby gas lens, 1/16" 1.6r Extra large stubby gas lens, 3/32" 2.4 Extra large stubby gas lens, 1/8" 3.2mi	mm
CN45V116 CN45V64 CN995795 CN45V63	Extra large gas lens, 1/16" 1.6mr Extra large gas lens, 3/32" 2.4mn Extra large gas lens, 1/8" 3.2mm Extra large gas lens, 5/32" 4.0mn	9-1-15/16"
CN49V22 CN49V23 CN49V24 CN49V25 CN49V26 CN49V27 CN49V28	Extra large gas lens, . 040″ 1. 00 Extra large gas lens, 1/16″ 1. 60 Extra large gas lens, 3/32″ 2. 4. Extra large gas lens, 1/8″ 3. 2n Extra large gas lens, 3/16″ 4.8n Extra large gas lens, 1/4″ 6.35n	mm mm nm mm l— 2-5/8"


Part No.	Description	Sketch
105Z57	Power Cable Adapters	3/8-24 Thd. Torches: 9 17
45V11	Power Cable Adapters	7/8-14 L. H. Thd. Torches: 12 18 20 24W 25
45V62	Power Cable Adapters	5/8-18 The 7/8-14 Thd. Torches: 26
53N43	Power Cable Adapters	5/8-18 5/8-18 Torches: 24
CN41V24	5/16-24 Long back cap	5-3/4"
CN41V35	Med.back cap	5/16-24Thd 1.9" Torches: 9 20

Back Cap, Valve Stem & Insulator, Switch

Part No.	Description	Sketch	Part No.	Description	Sketch
CN41V33	Shortbackcap	5/16-24Thd 0.67" Torches: 9 20	CN18CG	Cup gasket	0. 75"
CN57Y02	Long back cap	3/8-32Thd 4-3/4" Torches: 17 18 26	CN54N63-20	Large diam.gas lens insulator	1.2"
CN300M	Med.back cap	3/8-32Thd 2-3" Torches: 17 18 26	CN54N63	Large diam.gas lens insulator	1.2" 0. 92" Torches: 17 18 26
CN57Y04	Short back cap	3/8-32Thd 17 Torches: 17 18 26	CN54N01	Gaslensinsulator	0. 68" 0. 53" 0. 88" Torches: 17 18 26
CNVS-1	Valve Stem	Torches: 18 26	CNSW-1	Switch (momentary)w/round button	
CNVS-2	Valve Stem	Torches: 9 17 20 24	CNSW-2	Switch (Off/On)w/flat button	
CN598882	Cup gasket	0. 56" 0. 72" 0. 28" Torches: 9 20 25	CNSW-1F	Switch (momentary)w/flat button	

Cable Covers, Handle & Accessory Kits





Machine Plugs



Part No.	Description	Sketch
AR-05-001-2 AR-05-001-1	Male and female Dinse type cable connectors (10-25mm²)	M8×1
AR-05-002-2 AR-05-002-1	Male and female Dinse type cable connectors (16-35mm²)	M10×1.5
+		
AR-05-003-2 AR-05-003-1	Male and female Dinse type cable connectors (35-50mm²)	M10×1.5
AR-05-004-2 AR-05-004-1	Male and female Dinse type cable connectors (50-70mm²)	M12×1.5 M12×1.5
AR-05-005-2 AR-05-005-1	Male and female Dinse type cable connectors (70-95mm²)	M12×1.5

Normal Torch Terminations

Please indiate the length, torch termination, and cable cover type, when ordering complete torch WP-9, WP-9F, WP-9V, WP-9FV, & WP-17, WP-17F, WP-17V, WP-17FV, Torch Terminations(Cable and Gas Whole)

Part No.	Description	Sketch
1	Cable Assembly Cover, For	2
	4M(12.5 feet), Rubber/Jean	
	Cable Assembly Cover, For	
	8M(25 feet), Rubber/Jean	
2	Control Wire	M16x1.5
3	Cable 10mm², 4M(12.5 feet)	M16x1.5气螺母 3 1
	Cable 10mm², 8M(25 feet)	
4	Nut Cup(SW19)	4

Part No.	Description	Sketch
1	Cable Assembly Cover, For	2
	4M(12.5 feet), Rubber/Jean	3 1
	Cable Assembly Cover, For	10
	8M(25 feet), Rubber/Jean	
2	Control Wire	Euro 35-50 ²
3	Cable 10mm ² , 4M(12.5 feet)	Euro 35-50 ²
	Cable 10mm², 8M(25 feet)	M10x1
		M10x1气螺母

Part No.	Description	Sketch
1	Cable Assembly Cover, For	
	4M(12.5 feet), Rubber/Jean	© 2
	Cable Assembly Cover, For	
	8M(25 feet), Rubber/Jean	
2	Control Wire	5/8-18 UNF (0000)
3	Cable 10mm², 4M(12.5 feet)	米列尔气接头
	Cable 10mm², 8M(25 feet)	`3

Part No.	Description	Sketch
1	Cable Assembly Cover, For	
	4M(12.5 feet), Rubber/Jean	2
	Cable Assembly Cover, For	
	8M(25 feet), Rubber/Jean	
2	Control Wire	M12x1 0000
3	Cable 10mm², 4M(12.5 feet)	
	Cable 10mm², 8M(25 feet)	3 1

Normal Torch Terminations

Please indiate the length, torch termination, and cable cover type, when ordering complete torch WP-9, WP-9F, WP-9V, WP-9FV, & WP-17, WP-17F, WP-17V, WP-17FV, Torch Terminations(Cable and Gas Separate)

Part No.	Description	Sketch
1	Cable Assembly Cover, For	©
	4M(12.5 feet), Rubber/Jean	
	Cable Assembly Cover, For	
	8M(25 feet), Rubber/Jean	Cable Lug
2	Control Wire	铜扣 3
3	Cable 16mm², 4M(12.5 feet)	M16x1.5
	Cable 16mm², 8M(25 feet)	M16x1.5气螺母
4	Nut Cup(SW19)	4

Part No.	Description	Sketch
1	Cable Assembly Cover, For	© 2
	4M(12.5 feet), Rubber/Jean	
	Cable Assembly Cover, For	3
	8M(25 feet), Rubber/Jean	97.8
2	Control Wire	Domestic 16 ²
3	Cable 16mm², 4M(12.5 feet)	M16x1.5
	Cable 16mm², 8M(25 feet)	
4	Nut Cup(SW19)	4 M16x1.5气螺母

Part No.	Description	Sketch
1	Cable Assembly Cover, For	Q
	4M(12.5 feet), Rubber/Jean	10
	Cable Assembly Cover, For	
	8M(25 feet), Rubber/Jean	Φ13
2	Control Wire	Euro 35-50 ²
3	Cable 16mm², 4M(12.5 feet)	M16x1.5 M
	Cable 16mm², 8M(25 feet)	
4	Nut Cup(SW19)	\ 4

Part No.	Description	Sketch
1	Cable Assembly Cover, For	67
	4M(12.5 feet), Rubber/Jean	2
	Cable Assembly Cover, For	
	8M(25 feet), Rubber/Jean	Cable Lug
2	Control Wire	铜扣 2
3	Cable 16mm², 4M(12.5 feet)	1 3 1
	Cable 16mm², 8M(25 feet)	5/8-18 UNF
		米列尔气接头

Normal Torch Terminations

WP-18, WP-18F, WP-18V, WP-18P, YT-308TW, YT-50TSW2 Torch Terminations WP-18 & BW-308TW & BW-50TSW2

Part No.	Description	Sketch
1	Cable Assembly Cover, For	2
	4M(12.5 feet), Rubber/Jean	Water M16x1.5
	Cable Assembly Cover, For	5 M16x1.5水螺母加转换
	8M(25 feet), Rubber/Jean	
2	Control Wire	Water M16x1.5
3	Cable 8mm², 4M(12.5 feet)	5 M16x1.5水螺母
	Cable 8mm², 8M(25 feet)	Gas M16x1.5
4	Cable Adapter	5 M16x1.5气螺母
5	Nut Cup(SW19)	3

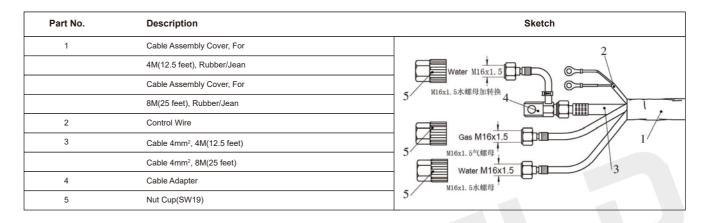
Cable Assembly Cover, For	©
4M(12.5 feet), Rubber/Jean	
Cable Assembly Cover, For	Gas 5/8-18 UNF
8M(25 feet), Rubber/Jean	米列尔气接头
Control Wire	Water 7/8-14 UNF L.H.
Cable 8mm², 4M(12.5 feet)	米列尔大水接头
Cable 8mm², 8M(25 feet)	Water 5/8-18 UNF L.H. (1/14) ************************************
	1
	4M(12.5 feet), Rubber/Jean Cable Assembly Cover, For 8M(25 feet), Rubber/Jean Control Wire Cable 8mm², 4M(12.5 feet)

Part No.	Description	Sketch
1	Cable Assembly Cover, For	©
	4M(12.5 feet), Rubber/Jean	
	Cable Assembly Cover, For	Gas M10x1
	8M(25 feet), Rubber/Jean	Φ13 C-P
2	Control Wire	Euro 35-50 ²
3	Cable 8mm², 4M(12.5 feet)	1
	Cable 8mm², 8M(25 feet)	Water M12x1
		Water M12x1

Part No.	Description	Sketch
1	Cable Assembly Cover, For	5,
	4M(12.5 feet), Rubber/Jean	
	Cable Assembly Cover, For	
	8M(25 feet), Rubber/Jean	Gas 9/16-18 UNF
2	Plug 2-Pin, Panasonic	6 松下气螺母
3	Cable 8mm², 4M(12.5 feet)	OTC大螺母加转换
	Cable 8mm², 8M(25 feet)	6 松下水螺母 ·
4	Cable Adapter	Water 5/8-18 UNF
5	Nut Cup(SW17)	Water 5/8-18 UNF
6	Nut Cup(SW19)	松下水螺母

Normal Torch Terminations

WP-20, WP-20F, WP-20P Torch Terminations



Part No.	Description	Sketch
1	Cable Assembly Cover, For	
	4M(12.5 feet), Rubber/Jean	
	Cable Assembly Cover, For	
	8M(25 feet), Rubber/Jean	Gas 5/8-18 UNF
2	Control Wire	Water 7/8-14 UNF L.H.
3	Cable 4mm², 4M(12.5 feet)	米列尔大水接头
	Cable 4mm², 8M(25 feet)	Water 5/8-18 UNF L.H.
		米列尔水接头 13

Part No.	Description	Sketch
1	Cable Assembly Cover, For	2
	4M(12.5 feet), Leather/Jean	
	Cable Assembly Cover, For	
	8M(25 feet), Leather/Jean	Gas 9/16-18 UNF
2	Plug 2-Pin, Panasonic	松下气螺母
3	Cable 4mm², 4M(12.5 feet)	Water 7/8-14 UNF 5、OTC大水螺母
	Cable 4mm², 8M(25 feet)	
4	Nut Cup(SW17)	Water 5/8-18 UNF
5	Nut Cup(SW19)	松下水螺母

Part No.	Description	Sketch
1	Cable Assembly Cover, For	2
	4M(12.5 feet), Rubber/Jean	
	Cable Assembly Cover, For	Gas M10x1
	8M(25 feet), Rubber/Jean	Ф13 Ф T
2	Control Wire	Euro 35-50²
3	Cable 4mm², 4M(12.5 feet)	3) 3//
	Cable 4mm², 8M(25 feet)	Water M12x1
		Water M12x1

Normal Torch Terminations

WP-26, WP-26F, WP-26V, WP-26FV, WP-26P Torch Terminations(Cable and Gas Whole)

Part No.	Description	Sketch
1	Cable Assembly Cover, For	2
	4M(12.5 feet), Rubber/Jean	
	Cable Assembly Cover, For	
	8M(25 feet), Rubber/Jean	M16x1.5
2	Control Wire	IVITOX 1.3
3	Cable 14mm², 4M(12.5 feet)	M16x1.5气螺母
	Cable 14mm², 8M(25 feet)	,
4	Nut Cup(SW19)	4

Part No.	Description	Sketch
1	Cable Assembly Cover, For	2.
	4M(12.5 feet), Rubber/Jean	© 1
	Cable Assembly Cover, For	10
	8M(25 feet), Rubber/Jean	013
2	Control Wire	Euro 35-50 ²
3	Cable 14mm², 4M(12.5 feet)	M16x1.5
	Cable 14mm², 8M(25 feet)	1 0
		M16x1.5气螺母

Part No.	Description	Sketch
1	Cable Assembly Cover, For	
	4M(12.5 feet), Rubber/Jean	
	Cable Assembly Cover, For	
	8M(25 feet), Rubber/Jean	
2	Control Wire	5/8-18 UNF (0000 ,
3	Cable 14mm², 4M(12.5 feet)	米列尔气螺母
	Cable 14mm², 8M(25 feet)	3

Part No.	Description	Sketch
1	Cable Assembly Cover, For	
	4M(12.5 feet), Rubber/Jean	
	Cable Assembly Cover, For	
	8M(25 feet), Rubber/Jean	
2	Control Wire	Gas 7/8-14 UNF
3	Cable 14mm², 4M(12.5 feet)	米列尔大气接头
	Cable 14mm², 8M(25 feet)	3 1

The use of the original manufacturers' part numbers, and/or any manufacturer's registered or unregistered trade names and trademarks are for REFERENCE ONLY. The above-mentioned parts are made by and for CNAWELD,not genuine ones. CNAWELD is no way affiliated with any original manufacturer.

Normal Torch Terminations

WP-20, WP-20F, WP-20P Torch Terminations

Part No.	Description	Sketch
1	Cable Assembly Cover, For	7 Pb 2 /2
	4M(12.5 feet), Rubber/Jean	
	Cable Assembly Cover, For	
	8M(25 feet), Rubber/Jean	
2	Plug 2-Pin, Panasonic	5,0
3	Cable 14mm², 4M(12.5 feet) 14mm²	4 OTC大螺母加转换 3
	Cable 14mm², 8M(25 feet) 14mm²	
4	Cable Adapter	9/16-18 UNF
5	Nut Cup(SW17)	松下气螺母

WP-26, WP-26F, WP-26FV, WP-26P Torch Terminations(Cable and Gas Separate)

Part No.	Description	Sketch
1	Cable Assembly Cover, For	2
	4M(12.5 feet), Rubber/Jean	
	Cable Assembly Cover, For	
	8M(25 feet), Rubber/Jean	Cable Lug (〇())
2	Control Wire	3
3	Cable 25mm², 4M(12.5 feet)	M16x1.5
	Cable 25mm², 8M(25 feet)	M16x1.5气螺母
4	Nut Cup(SW19)	4

Part No.	Description	Sketch
1	Cable Assembly Cover, For	2
	4M(12.5 feet), Rubber/Jean	
	Cable Assembly Cover, For	10
	8M(25 feet), Rubber/Jean	Ф13
2	Control Wire	Euro 35-50 ² 3
3	Cable 25mm², 4M(12.5 feet)	M16x1.5
	Cable 25mm², 8M(25 feet)	M16x1.5气螺母
4	Nut Cup(SW19)	4

Part No.	Description	Sketch
1	Cable Assembly Cover, For	
	4M(12.5 feet), Rubber/Jean	/2
	Cable Assembly Cover, For	
	8M(25 feet), Rubber/Jean	Cable Lug 例如
2	Control Wire	3
3	Cable 25mm², 4M(12.5 feet)	1
	Cable 25mm², 8M(25 feet)	5/8-18 UNF
		米列尔气接头

Normal Torch Terminations

WP-12, & WP-27 Torch Terminations

Part No.	Description	Sketch
1	Cable Assembly Cover, For	2
	4M(12.5 feet), Rubber/Jean	Water M16x1.5
	Cable Assembly Cover, For	5 M16x1.5水螺母加转换
	8M(25 feet), Rubber/Jean	
2	Control Wire	Gas M16x1.5
3	Cable 12mm², 4M(12.5 feet)	5 M16x1.5气螺母
	Cable 12mm², 8M(25 feet)	Water M16x1.5
4	Cable Adapter	M16x1.5水螺母
5	Nut Cup(SW19)	37

Part No.	Description	Sketch
1	Cable Assembly Cover, For	© == 2
	4M(12.5 feet), Rubber/Jean	
	Cable Assembly Cover, For	570 20 11115
	8M(25 feet), Rubber/Jean	Gas 5/8-18 UNF () ** ** ** ** ** ** ** ** ** ** ** ** *
2	Control Wire	Water 7/8-14 UNF L.H.
3	Cable 12mm², 4M(12.5 feet)	米列尔大水接头
	Cable 12mm², 8M(25 feet)	Water 5/8-18 UNF L.H. 1
		米列尔水接头 1

Part No.	Description	Sketch
1	Cable Assembly Cover, For	©
	4M(12.5 feet), Rubber/Jean	Gas M10x1
	Cable Assembly Cover, For	10
	8M(25 feet), Rubber/Jean	Φ13 C
2	Control Wire	Euro 35-50 ²
3	Cable 12mm², 4M(12.5 feet)	
	Cable 12mm², 8M(25 feet)	Water M12x1
		Water M12x1

Part No.	Description	Sketch
1	Cable Assembly Cover, For	5
	4M(12.5 feet), Rubber/Jean	
	Cable Assembly Cover, For	
	8M(25 feet), Rubber/Jean	Gas 9/16-18 UNF
2	Plug 2-Pin, Panasonic	6 松下气螺母
3	Cable 12mm², 4M(12.5 feet)	OTC大螺母加转换
	Cable 12mm², 8M(25 feet)	6. 松下水螺母 3 1
4	Cable Adapter	Water 5/8-18 UNF
5	Nut Cup(SW17)	Water 5/8-18 UNF
6	Nut Cup(SW19)	松下水螺母

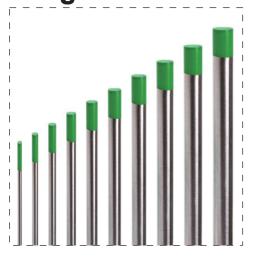
Control Wire Plugs



Earth Clamp




Tungsten Electrodes



Code	Description	Pack
CN0006-10	Pure tungsten 1.0x150mm Green;	10
CN0006-16	Pure tungsten φ 1.6x150mm Green;	10
CN0006-20	Pure tungsten	10
CN0006-24	Pure tungsten	10
CN0006-30	Pure tungsten	10
CN0006-32	Pure tungsten	10
CN0006-40	Pure tungsten	10
CN0006-48	Pure tungsten	10
CN0007-10	Pure tungsten φ 1.0x175mm Green;	10
CN0007-16	Pure tungsten	10
CN0007-20	Pure tungsten	10
CN0007-24	Pure tungsten	10
CN0006-30	Pure tungsten	10
CN0007-32	Pure tungsten	10
CN0007-40	Pure tungsten	10
CN0007-48	Pure tungsten	10
CN0007-64	Pure tungsten φ 6.4x175mm Green;	10



CN0008-10	Tungsten Th WT20	10
CN0008-16	Tungsten Th WT20 φ 1.6x150mm Red;	10
CN0008-20	Tungsten Th WT20 φ 2.0x150mm Red;	10
CN0008-24	Tungsten Th WT20 φ 2.4x150mm Red;	10
CN0008-30	Tungsten Th WT20 φ 3.0x150mm Red;	10
CN0008-32	Tungsten Th WT20 \(\phi \) 3.2x150mm Red;	10
CN0008-40	Tungsten Th WT20 \(\phi \) 4.0x150mm Red;	10
CN0008-48	Tungsten Th WT20 φ 4.8x150mm Red;	10
CN0009-10	Tungsten Th WT20 φ 1.0x175mm Red;	10
CN0009-16	Tungsten Th WT20 φ 1.6x175mm Red;	10
CN0009-20	Tungsten Th WT20 φ 2.0x175mm Red;	10
CN0009-24	Tungsten Th WT20 φ 2.4x175mm Red;	10
CN0009-30	Tungsten Th WT20 \(\phi \) 3.0x175mm Red;	10
CN0009-32	Tungsten Th WT20 \(\phi \) 3.2x175mm Red;	10
CN0009-40	Tungsten Th WT20 \(\phi 4.0x175mm \) Red;	10
CN0009-48	Tungsten Th WT20 \(\phi 4.8x175mm \) Red;	10
CN0009-64	Tungsten Th WT20 φ 6.4x175mm Red;	10
CN0005-10	Tungsten Th WT20 φ 1.0x178mm Red;	10
CN0005-16	Tungsten Th WT20 φ 1.6x178mm Red;	10
CN0005-20	Tungsten Th WT20 φ 2.0x178mm Red;	10
CN0005-24	Tungsten Th WT20 \(\phi \ 2.4x178mm \) Red;	10
CN0005-30	Tungsten Th WT20 \(\phi \) 3.0x178mm Red;	10
CN0005-32	Tungsten Th WT20 \(\phi \) 3.2x178mm Red;	10
CN0005-40	Tungsten Th WT20	10
CN0005-48	Tungsten Th WT20	10
CN0005-64	Tungsten Th WT20 φ 6.4x178mm Red;	10



CN0002-10	Tungsten Ce WC20	1 1
CN0002-16	Tungsten Ce WC20 \(\phi \) 1.6x150mm Grey	
CN0002-10 CN0002-20	Tungsten Ce WC20 ¢ 2.0x150mm Grey	'1
CN0002-20 CN0002-24		'1
	Tungsten Ce WC20 \(\phi \) 2.4x150mm Grey	I .
CN0002-30	Tungsten Ce WC20	1
CN0002-32	Tungsten Ce WC20 φ 3.2x150mm Grey	1
CN0002-40	Tungsten Ce WC20	1
CN0002-48	Tungsten Ce WC20	1
CN0002-64	Tungsten Ce WC20	1 1
CN0003-10 CN0003-16	Tungsten Ce WC20 φ 1.0x175mm Grey; Tungsten Ce WC20 φ 1.6x175mm Grey	1 1
CN0003-10	Tungsten Ce WC20 φ 1.0x175mm Grey;	1
CN0003-10 CN0003-16	Tungsten Ce WC20 φ 1.0x175mm Grey; Tungsten Ce WC20 φ 1.6x175mm Grey	1 1
CN0003-10 CN0003-16 CN0003-20	Tungsten Ce WC20 φ 1.0x175mm Grey; Tungsten Ce WC20 φ 1.6x175mm Grey Tungsten Ce WC20 φ 2.0x175mm Grey	1 1 1
CN0003-10 CN0003-16 CN0003-20 CN0003-24	Tungsten Ce WC20	1 1 1 1
CN0003-10 CN0003-16 CN0003-20 CN0003-24 CN0003-30	Tungsten Ce WC20 \(\phi \) 1.0x175mm Grey; Tungsten Ce WC20 \(\phi \) 1.6x175mm Grey Tungsten Ce WC20 \(\phi \) 2.0x175mm Grey Tungsten Ce WC20 \(\phi \) 2.4x175mm Grey Tungsten Ce WC20 \(\phi \) 3.0x175mm Grey	1 1 1 1 1
CN0003-10 CN0003-16 CN0003-20 CN0003-24 CN0003-30 CN0003-32	Tungsten Ce WC20 \(\phi \) 1.0x175mm Grey; Tungsten Ce WC20 \(\phi \) 1.6x175mm Grey Tungsten Ce WC20 \(\phi \) 2.0x175mm Grey Tungsten Ce WC20 \(\phi \) 2.4x175mm Grey Tungsten Ce WC20 \(\phi \) 3.0x175mm Grey Tungsten Ce WC20 \(\phi \) 3.2x175mm Grey	1 1 1 1 1

Tungsten Electrodes

Code	Description	Pack
CN0001-10	Tungsten Zr WZ8 φ 1.0x175mm White;	10
CN0001-16	Tungsten Zr WZ8 φ 1.6x175mm White	10
CN0001-24	Tungsten Zr WZ8 φ 2.4x175mm White	10
CN0001-32	Tungsten Zr WZ8 φ 3.2x175mm White	10
CN0001-40	Tungsten Zr WZ8 φ 4.0x175mm White	10
CN0001-48	Tungsten Zr WZ8 φ 4.8x175mm White	10
CN0001-64	Tungsten Zr WZ8 φ 6.4x175mm White	10
_		


	Code	Description	Pack
	CN0061-10 CN0061-16 CN0061-20 CN0061-24 CN0061-32 CN0061-40 CN0061-48	Tungsten La WL 20 \$ 1.0x150mm Blue; Tungsten La WL 20 \$ 1.6x150mm Blue; Tungsten La WL 20 \$ 2.0x150mm Blue; Tungsten La WL 20 \$ 2.0x150mm Blue; Tungsten La WL 20 \$ 3.2x150mm Blue; Tungsten La WL 20 \$ 4.0x150mm Blue; Tungsten La WL 20 \$ 4.8x150mm Blue;	10 10 10 10 10 10
Ш	CN0061-64	Tungsten La WL 20 φ 6.4x150mm Blue;	10

14-10 14-16 14-20 14-24 14-30	Tungsten Th WT10 φ 1.0x150mm Yellow; Tungsten Th WT10 φ 1.6x150mm Yellow; Tungsten Th WT10 φ 2.0x150mm Yellow; Tungsten Th WT10 φ 2.4x150mm Yellow; Tungsten Th WT10 φ 3.0x150mm Yellow;	10 10 10 10
14-20 14-24	Tungsten Th WT10 φ 2.0x150mm Yellow; Tungsten Th WT10 φ 2.4x150mm Yellow;	10
4-24	Tungsten Th WT10 φ 2.4x150mm Yellow;	1
		10
4-30	Tungatan Th MT10 + 2 Ov150mm Vallaviii	
	Tungsten in will φ 3.0x150mm fellow,	10
4-32	Tungsten Th WT10 φ 3.2x150mm Yellow;	10
4-40	Tungsten Th WT10 φ 4.0x150mm Yellow;	10
4-48	Tungsten Th WT10 \(\phi \) 4.8x150mm Yellow;	10
0-10	Tungsten Th WT10 φ 1.0x175mm Yellow;	10
0-16	Tungsten Th WT10 φ 1.6x175mm Yellow;	10
0-20	Tungsten Th WT10 φ 2.0x175mm Yellow;	10
0-24	Tungsten Th WT10 φ 2.4x175mm Yellow;	10
0-30	Tungsten Th WT10 φ 3.0x175mm Yellow;	10
0-32	Tungsten Th WT10 φ 3.2x175mm Yellow;	10
0-40	Tungsten Th WT10 φ 4.0x175mm Yellow;	10
0-48	Tungsten Th WT10 φ 4.8x175mm Yellow;	10
C OF	Tungsten Th WT10 φ 0.5x75mm Yellow;	10
CU-01	•	
i		0-40 Tungsten Th WT10 φ 4.0x175mm Yellow; 0-48 Tungsten Th WT10 φ 4.8x175mm Yellow;

10 10 10 10 10
10 10 10
10 10
10
10
10
10
10
10

CN0067-10	Tungsten Th WT40 φ 1.0x175mm Orange;	10
CN0067-16	Tungsten Th WT40 φ 1.6x175mm Orange;	10
CN0067-20	Tungsten Th WT40 φ 2.0x175mm Orange;	10
CN0067-24	Tungsten Th WT40 φ 2.4x175mm Orange;	10
CN0067-30	Tungsten Th WT40 φ 3.0x175mm Orange;	10
CN0067-32	Tungsten Th WT40 φ 3.2x175mm Orange;	10
CN0067-40	Tungsten Th WT40 φ 4.0x175mm Orange;	10
CN0067-48	Tungsten Th WT40 φ 4.8x175mm Orange;	10

ı	CN0070-10	Tungsten La WR2	10	
ı	CN0070-16	Tungsten La WR2	10	
ı	CN0070-24	Tungsten La WR2	10	
ı	CN0070-32	Tungsten La WR2 φ 3.2x175mm Emerald	10	
ı	CN0070-40	Tungsten La WR2	10	
	CN0070-48	Tungsten La WR2	10	



H		

Г			
П	CN0065-10	Tungsten La WL 20 φ 1.0x175mm Blue;	10
	CN0065-16	Tungsten La WL 20 φ 1.6x175mm Blue;	10
	CN0065-20	Tungsten La WL 20 φ 2.0x175mm Blue;	10
П	CN0065-24	Tungsten La WL 20 φ 2.4x175mm Blue;	10
	CN0065-32	Tungsten La WL 20 φ 3.2x175mm Blue;	10
	CN0065-40	Tungsten La WL 20 φ 4.0x175mm Blue;	10
П	CN0065-48	Tungsten La WL 20 φ 4.8x175mm Blue;	10
П	CN0065-64	Tungsten La WL 20 φ 6.4x175mm Blue;	10
L			